

PACKAGING SOLUTIONS THAT MEAN BUSINESS

ARPAC HANAGATA L-SERIES

AUTOMATIC L-BAR SEALER






STANDARD FEATURES

The ARPAC HANAGATA L-SERIES Automatic L-Sealer offers you the latest in shrink packaging technology, featuring a proprietary design that provides fast, user-friendly and reliable operation. Developed by Hanagata and ARPAC, pioneers in automatic L-Sealer technology, the flexible ARPAC HANAGATA L-SERIES is guaranteed to provide you with high quality packaging for retail display. This exclusive distribution partnership brings Hanagata's packaging innovations to North America with US based service and support.



Worry-free Rewind System

Independent motor and closed-loop operation accommodates the lightest film gauges and narrow film tails - reducing your film requirement.



Unique Trim Takeaway

No more film tail breaks! Timing belts do not pull, but gently assist the film tail to the rewind system.



Safety Guards With Safety Door Interlock

Strong polycarbonate doors for product visibility and safety.



Variable Speed Conveyors With Soft Start Control

The latest in AC motor control technology. Precise digital motor overload monitor with accel/decel soft start control for reliable service without the maintenance required by other motor systems.

Heavy Duty Construction

Welded tubular frame, linear shafts and factory sealed bearings offer dependable operation in the most demanding production environments.











Heavy Duty Casters And Adjustable Height Legs 32 1/2" conveyor height

adjustable to 36 1/2".

Allen-Bradley[®] Micrologix PLC

AC frequency motor control, circuit breaker protection (no fuses) and solid state heater relays ensure optimum machine performance.

Standard Needle Perfs Allows positive air evacuation during shrink process for the most uniform retail package.





Handles 24"CF width (L-18) and 30"CF width (L-26). Film threading from the front allows placement of machine against wall or in-line with conveyor system.



Quick Product Changeover Simple hand crank adjustments to marked scale positions offer maximum

flexibility with product changeover in just minutes!

2



COMPETITIVE ADVANTAGES

User-Friendly Control Panel



Manual Seal Button and **Film Feed Push Button** Provides manual control during product setup.

Emergency Stop Push Button

Immediately stops all machine operations. Must be released and reset to continue operation.

Cycle Stop/Reset Push Button

Stops the cycle of the machine and resets the controller after an emergency stop or machine fault.

Cycle Start Push Button

Starts the automatic cycle of the machine. The working indicator will illuminate when the machine is in the cycle mode.

User-Friendly Color Touch Screen Operator Interface

	CROSS TEMPER/		325	°F	ELP	
	SIDE S TEMPER/		325	٤F		
C	ONVEYOF 49-95 ft		49	ft/min		
REV	DUERNEW	LOADISAVE	SETPOINTS	MAINTENANCE	NEXT	

Such As Sealing Temperatures

he. :F SII elu se	ating el For the DE SEAL ement te als. e CONVEY	ement te cross s TEMPERAT mperatur	TURE sets Te in "F	ts the	idē n
	nveyor u	erocity		Contraction of the	

TOTAL PR	ODUCTS	1000001	waps
TOTAL PR Cycle on Total on	TIME	734 1 16	hours
RESET		ogin under assword to	Maintenanc reset.
* Not re	settable		

or System Perforn



Check the Number of Hours a Machine Has Been Run And When Periodic Maintenance Is Due



Seal Head Calibration Automatically **Determines Ideal Seal Closing Speed**

AIR	0	1	SEAL BAR CLOSE PINCH ROLLER	8	9	SPARE
SEAL BAR CUSHTON	2	3	BRIDGE RETRACT SPARE	10	11	HOLE
FILM REVIND	4	5	INFEED MOTOR GREEN LIGHT	12	13	RED
DISCHARGE	6	7	FILM FEED CROSS MOTOR HEATER	14	15	SIDE

Output Forcing Screen

Innovative Pinch Roller Design



An innovative pinch roller design gently pulls "raw" film ahead of seal bar. Film breaks are eliminated on even the lightest film gauges. Precise control of the film web reduces film width requirement for most products.

Stroke Limiting Adjustable Seal Height



A single adjustment provides a centered seal for best product appearance, while limiting seal head stroke for the fastest production speeds. A proprietary "Seal Height Calibration Sequence" measures seal head height and automatically determines proper seal head cushioning for all seal heights.

Guillotine Style Seal Head



A Guillotine style seal head provides consistent seal strength for all product profiles. Vertical movement using linear shafts, bearings and reciprocating chains, is proven to be a superior sealing method eliminating the scissor action and linkages associated with pivot style systems.



SPECIFICATIONS

L-18

Speed*

- Max. packaging speed: 40 PPM based on 7" W x 4" L x 1" H product
- Variable conveyor speed: 45-90 FPM

Power Requirements

- Electrical: 230V (AC), 1Ph, 60Hz, 15A
- Pneumatic: 80 psi, 1 SCFM

65"

FILM ROLL

 \bigcirc

R

Seal Dimensions

000

000

• 17 3/4" W x 19 1/2" L

Product Range**

- 1 1/2" to 15" width across machine (AM)
- 4" to 18 1/2" length down machine (DM)
- 1/4" to 6" high
- 25 lbs. max. package weight
- Package width + height cannot exceed 17 3/4" Package length + height cannot exceed 19 1/2"

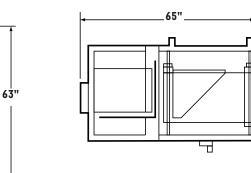
Film Size***

• 24" centerfold maximum, 11 1/2" diameter, "B" wind

36"

Gross Shipping Weight

• 1,170 lbs.



L-26

Speed*

33"

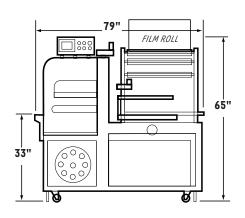
- Max. packaging speed: 40 PPM based on 7" W x 4" L x 1" H product
- Variable conveyor speed: 45-90 FPM

Power Requirements

- Electrical: 230V (AC), 1Ph, 60Hz, 15A
- Pneumatic: 80 psi, 1 SCFM

Seal Dimensions

• 21 1/2" W x 27 1/2" L



Product Range**

- 1 1/2" to 19" width across machine (AM)
- 4" to 26 1/2" length down machine (DM)
- 1/4" to 8" high
- 25 lbs. max. package weight
- Package width + height cannot exceed 21 1/2" Package length + height cannot exceed 27 1/2"

Film Size***

• 30" centerfold maximum, 11 1/2" diameter, "B" wind

Gross Shipping Weight

- 1,600 lbs.
 - * Production speed depends on product size, stability, and film characteristics

40"

- ** Package maximums cannot occur together
- *** Sizing formula: W + H (1" min.) + 3" = CF film width. For products over 3" high, use W + H + 4 = CF film width.






















AVAILABLE OPTIONS

1 Slide Conveyor

Allows transfer of small/unstable products. Minimum length 1 1/2". Includes stroke limit feature which allows fastest speeds as permitted by product characteristics.

2 Vertical Photoeye For use with products under 1/4" high or those not consistently detected with standard horizontal photoeye.

Pneumatic Hole Punch 3

Pneumatic air cylinder with 1/4" round serrated tip punches hole through both top and bottom film layers. Additional air cylinder punch is easily added.

Lower Film Cradle 4

Relocation of film cradle rollers to lower/rear of machine.

Auxiliary Emergency Stop 5 Push Button

Additional emergency stop push button can be located at infeed table or further upstream at operator station.

6

2" Seal Height Extension Increases L-18 product height capacity to 8", and L-26 product height capacity to 10".

Auxiliary Infeed Conveyor 7 Control Relay Provides "dry contact" for

synchronous operation with 6' lugged, 6' belted, collator or any auxiliary infeed system.

Infeed Product Guide 8

Guides product into the seal area. Use with automatic infeed or round/unstable product.

Print Registration 9

Runs print registered films. Closed-loop system for 1/4" accuracy.

10 Vision Series Shrink Tunnel

Produces tightly-wrapped, aesthetically pleasing packages. Features a quality control viewing window.

Reverse Flow

Mirror image construction for product flow from left to right.

Machine Status Beacon Green light - machine in cycle mode.

Red light - for fault condition.

Stainless Steel

Stainless construction with food grade belting. Not intended for wash-down environment.

460 Volt Conversion

Step down transformer accepts 460 volt single phase power.

Powered Film Center Folder For running single wound film.

Heated Seal Pads

Preheats seal pads for fastest sealing operation. Can increase cycle speeds 10-25%.



The ARPAC GROUP guarantees world class customer support. Our technicians are experts in every aspect of final assurance, installation, customer training and support for our entire line of equipment.

We provide over-the-phone trouble shooting, on-site diagnostics and repairs, and training so that your operators and maintenance crews have the knowledge to keep your machine running efficiently and productively. The ARPAC GROUP houses an extensive inventory of spare parts with an 6 person call center, staffed daily and on an emergency basis, to better service our customers.

Call us to find out how we mean business for you.



ARPAC L.P. 9511 West River Street | Schiller Park, IL 60176 USA | P 847 678 9034 | F 847 671 7006 | www.arpac.com